









Sierra Wardell

EMC/SAC November 12, 2020

## DHS/FEMA Preparedness Grants

FY20 Funding received by WMD

#### **Nonprofit Security Grant Program (NSGP)**

- Seattle Urban Area (8 nonprofits) \$617,695
- Outside the Seattle Urban Area (8 nonprofits) \$709,513

### **Emergency Management Performance Grant (EMPG)**

- 39 Counties \$3,101,203
- 26 Cities \$1,310,328
- 4 Tribes \$143,464
- WSP \$38,500
- EMD \$2,957,263

### **EMPG COVID-19 Supplemental (EMPG-S)**

- 31 Counties \$957,429
- 22 Cities \$410,460
- 4 Tribes \$61,294
- EMD \$409,443
- Unaccepted \$288,348

### **Homeland Security Grant Program (HSGP)**

- Operation Stonegarden (10 counties, 6 tribes, EMD) \$2,676,838
- State Homeland Security Program (SHSP) \$6,731,000
- Urban Area Security Initiative (UASI) \$6,250,000

# SHSP/UASI National Priority Areas

\*NEW\* for FY20: areas that attract the most concern based on the national risk profile

#### **Enhancing cybersecurity – 5%**

- Must include an election security project
- Core Capabilities: Cybersecurity, Intelligence and Information Sharing

#### Enhancing the protection of soft targets/crowded places – 5%

- Must include an election security project
- Core Capabilities: Operational Coordination; Public Information and Warning; Intelligence and Information Sharing; Interdiction and Disruption; Screening, Search and Detection; Access Control and Identity Verification; Physical Protective Measures; Risk Management for Protection Programs and Activities

## Enhancing information and intelligence sharing and cooperation with federal agencies including DHS – 5%

- Must include a Fusion Center project
- Core Capabilities: Intelligence and Information Sharing

## Addressing emergent threats (e.g., UASs, etc.) – 5%

 Core Capabilities: Interdiction & Disruption; Screening, Search, and Detection; Physical Protective Measures; Intelligence and Information Sharing; Planning; Public Information and Warning; Operational Coordination









## FY 2020 SHSP Funding Allocation

### 20SHSP Award \$6,731,000

Region 1\$646,646Region 2\$321,926Region 3\$405,384Region 4\$474,853Region 5\$819,702Region 6\$1,571,734Region 7\$297,009

Region 8 \$434,032 Region 9 \$602,797

Unallocated Cybersecurity \$20,000

#### 17% allocated to State Agencies \$1,136,917

Serve Washington \$143,758
WA State Department of Agriculture \$80,856
Washington State Patrol \$575,753
Emergency Management Division \$336,550











#### **20SHSP Award**

\$6,731,000

M&A and indirect Core Capability Investment *\$703,433 \$6,027,567* 

Core Capability	Local	State	Total
Planning	\$1,690,695	\$0	\$1,690,695
Intelligence and Information Sharing	\$232,437	\$440,587	\$673,024
Operational Coordination	\$552,146	\$69,298	\$621,444
Operational Communications	\$558,236	\$0	\$558,236
Mass Search and Rescue Operations	\$417,837	\$0	\$417,837
On-scene Security, Protection, and Law Enforcement	\$405,945	\$0	\$405,945
Community Resilience	\$211,113	\$129,122	\$340,235
Cybersecurity	\$344,562	\$0	\$324,562
Public Information and Warning	\$317,239	\$0	\$317,239
Interdiction and Disruption	\$246,428	\$0	\$246,428
Screening, Search, and Detection	\$121,093	\$60,000	\$181,093
Environmental Response/Health and Safety	\$81,040	\$0	\$81,040
Access Control and Identity Verification	\$76,715	\$0	\$76,715
Situational Assessment	\$24,954	\$0	\$24,954
Physical Protection Measures	\$20,606	\$0	\$20,606
Risk Management for Protection Programs and Activities	\$14,813	\$0	\$14,813
Mass Care Services	\$10,000	\$0	\$10,000
Public Health, Healthcare, and Emergency Medical Services	\$2,700	\$0	\$2,700
Grand Total	\$5,328,560	\$699,007	\$6,027,567







## **PLANNING**

#### 2019 WA State THIRA/SPR Capability Target (status quo from 2018):

Every 5 years, update all emergency operations plans...

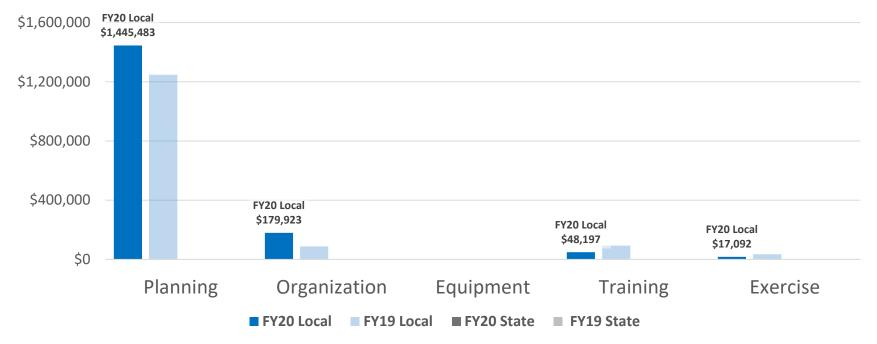
#### 2019 WA State SPR Capability Gaps (status quo from 2018):

PLANNING	<ul> <li>Catastrophic Annex is inadequate</li> <li>Some jurisdictions complete CEMPs but aren't using in EM operations</li> </ul>
ORGANIZATION	<ul> <li>State needs to take a more proactive role in assisting jurisdictions with planning</li> <li>Planning concepts need to be better coordinated with a statewide planning team at all levels of planning</li> </ul>
EQUIPMENT	• N/A
TRAINING	<ul> <li>Need a state standardized training program on how to conduct planning</li> <li>Need a comprehensive emergency planning course for WA</li> </ul>
EXERCISE	<ul> <li>Lack of effective Corrective Action Program monitoring program</li> <li>Local jurisdiction exercise programs affected by resource availability</li> </ul>



## **PLANNING**

#### **20SHSP vs 19SHSP Investment**



- Regional Coordination
- Update plans
- Plan and facilitate training and exercises
- Project management and oversight









## INTELLIGENCE AND INFORMATION SHARING

#### 2019 WA State THIRA/SPR Capability Target (not assessed in 2018):

- Every 2 years, review ability to effectively execute the intelligence cycle
- Within 2 hours of the identification or notification of a credible threat... facilitate the sharing of threat information

#### 2019 WA State SPR Capability Gaps (not assessed in 2018):

PLANNING	<ul> <li>Lack of messaging or coordination between state agencies and local jurisdictions regarding assessing capabilities</li> <li>Need to identify and support processes that would engage the whole community in the development of executable strategic, operational, and/or tactical-level approaches</li> </ul>
ORGANIZATION	<ul> <li>Lack of local funding for intelligence analysts</li> <li>Target exceeds local duty officer capacity</li> </ul>
EQUIPMENT	Lack of WSFC equipment to support analysts
TRAINING	Lack of funding for required training of intelligence analysts
EXERCISE	• N/A



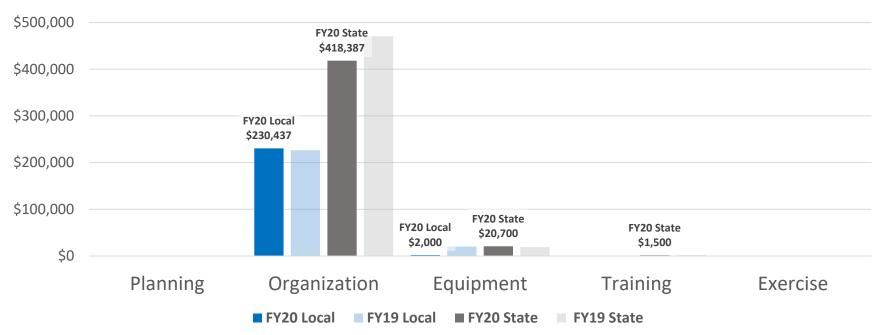






## INTELLIGENCE AND INFORMATION SHARING

#### **20SHSP vs 19SHSP Investment**



- Regional Intelligence Group FTE and associated equipment, travel, training attendance, and good services
- Fusion Center analysts and associated equipment, travel, training attendance, and good and services









## OPERATIONAL COORDINATION

#### 2019 WA State THIRA/SPR Capability Target (status quo from 2018):

Within 72 hours of a potential or actual incident, establish and maintain a unified and coordinated operational structure and process...

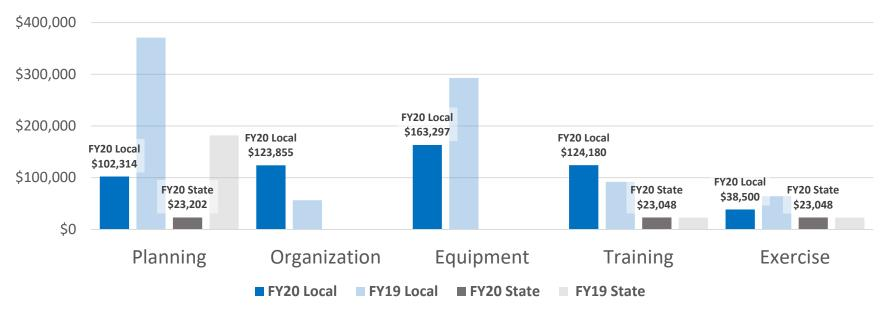
#### 2019 WA State SPR Capability Gaps (multiple additional gaps added to 2018 gaps):

PLANNING	<ul> <li>Lack of processes for regional coordination of EOC operations</li> <li>More operational planning for catastrophic disasters</li> </ul>
ORGANIZATION	<ul> <li>Lack of staff depth for extended operations</li> <li>Significant lack of volunteer management capabilities</li> </ul>
EQUIPMENT	Lack of necessary equipment at local Emergency Operation Centers for an efficient activation response
TRAINING	Need more ICS basic/advanced and position-specific courses for EOC and IMT
EXERCISE	<ul> <li>Need more multi-county, multi-region exercises</li> <li>Need cross-training of positions, testing position specific knowledge, skills, and abilities</li> <li>Local jurisdictions need technical assistance with exercise design, development, evaluation, and after-action, to engage the whole community</li> </ul>



## OPERATIONAL COORDINATION





- Create and update EOC processes/procedures
- Integrate volunteers into response and recovery operations
- Resource management
- Conduct response specific training
- Enhance efficiency of EOC(s)



## FY 2020 UASI Funding Allocation

### 20UASI Award \$6,250,000

82% allocated	d to Loca	l Jurisdictions	\$5,151,
			,

Bellevue \$359,470
King County \$1,107,511
Pierce County \$591,273
Seattle \$2.634.391

Seattle \$2,634,391 Snohomish County \$459,113

18% allocated to State Agencies

Washington State Patrol \$785,742 Emergency Management Division \$312,500













**20UASI Award** 

\$6,250,000

M&A and indirect Core Capability Investment \$635,868 \$5,614,132

Core Capability	Local	State	Total
Planning	\$1,670,505	\$0	\$1,670,505
Intelligence and Information Sharing	\$450,000	\$440,587	\$890,587
On-scene Security, Protection, and Law Enforcement	\$580,000	\$259,406	\$839,406
Mass Search and Rescue Operations	\$723,000	\$0	\$723,000
Interdiction and Disruption	\$571,000	\$0	\$571,000
Community Resilience	\$515,134	\$0	\$515,134
Cybersecurity	\$312,500	\$0	\$312,500
Screening, Search, and Detection	\$60,000	\$0	\$60,000
Logistics and Supply Chain Management	\$32,000	\$0	\$32,000
Grand Total	\$4,914,139	\$699,993	\$5,614,132









## **PLANNING**

2019 Seattle UASI THIRA/SPR Capability Target (status quo from 2018):


Every 5 years, update all emergency operations plans...

#### 2019 Seattle UASI SPR Capability Gaps (status quo from 2018):

PLANNING	<ul> <li>Need AAR and Improvement Plans for all significant incidents</li> <li>Catastrophic planning has decreased since 2014</li> <li>Plans including sheltering, information sharing &amp; SA, reunification and (added for 2019) recovery, access &amp; functional needs</li> <li>Efforts need to be better coordinated within the UASI</li> </ul>
ORGANIZATION	N/A (2018 gaps moved to Planning)
EQUIPMENT	No existing tools capable for large scale data management or management of capabilities assessment programs to meet new requirements
TRAINING	<ul> <li>Need a state standardized training program on how to conduct planning</li> <li>Need a comprehensive emergency planning course for WA</li> <li>Need to train all stakeholders on plans</li> </ul>
EXERCISE	<ul> <li>Inconsistent corrective action monitoring</li> <li>Local jurisdiction exercise programs affected by resource availability</li> </ul>



## **PLANNING**



- Vulnerable Populations outreach planning
- Law enforcement project management
- Emergency Management program sustainment
- THIRA/SPR









## INTELLIGENCE AND INFORMATION SHARING

#### 2019 Seattle UASI THIRA/SPR Capability Target (not assessed in 2018):

- Every 2 years, review ability to effectively execute the intelligence cycle
- Within 2 hours of the identification or notification of a credible threat... facilitate the sharing of threat information

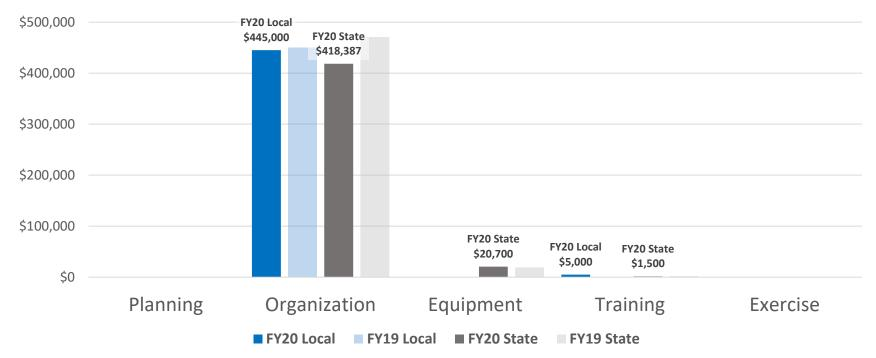
#### 2019 Seattle UASI SPR Capability Gaps (not assessed in 2018):

PLANNING	<ul> <li>Need to identify and support processes that would engage the whole community in the development of executable strategic, operational, and/or tactical-level approaches</li> </ul>
ORGANIZATION	<ul> <li>Lack of local funding for intelligence analysts</li> <li>Target exceeds local duty officer capacity</li> </ul>
EQUIPMENT	Lack of WSFC equipment to support analysts
TRAINING	Lack of funding for required training of intelligence analysts
EXERCISE	• N/A



## INTELLIGENCE AND INFORMATION SHARING

#### **20UASI vs 19UASI Investment**



#### Types of projects:

 Fusion Center analysts and associated equipment, travel, training attendance, and good and services









## ON-SCENE SECURITY, PROTECTION, & LAW ENFORCEMENT

2019 Seattle UASI THIRA/SPR Capability Target (status quo from 2018):

Within 24 hours of an incident, provide security and law enforcement services to protect emergency responders and people affected

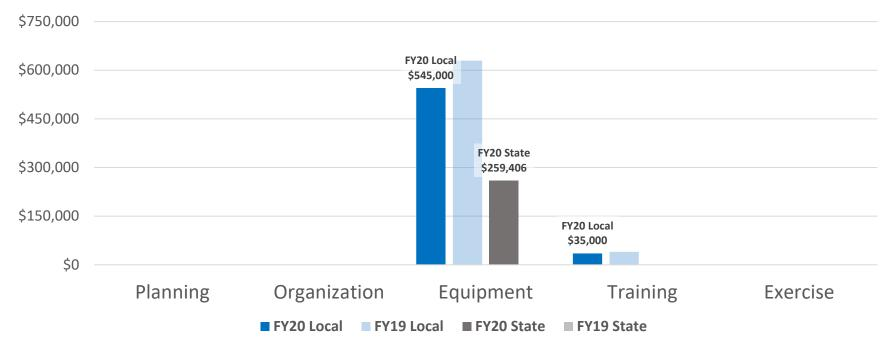
#### 2019 Seattle UASI SPR Capability Gaps (multiple additional gaps added to 2018 gaps):

PLANNING	<ul> <li>Additional coordination needed to ensure that police officers in the field understand big picture operations when a major event occurs</li> <li>Response coordination for timely services</li> <li>Lack of trust in people who are providing services</li> </ul>
ORGANIZATION	Integration between fire and LE is still a problem for large events
EQUIPMENT	<ul> <li>Equipment nearing end of life and limited funding to replace</li> <li>Need for interoperability of equipment across the Region</li> </ul>
TRAINING	<ul> <li>Need region-wide training that includes private and public partners</li> <li>Need training for Air Support, SWAT, Bomb Disposal, and Marine Units to increase tactics and competency</li> </ul>
EXERCISE	<ul> <li>Not enough funding leads to limited participation in regional opportunities</li> <li>Need to cross-train regionally with culmination in a functional exercise</li> </ul>



## ON-SCENE SECURITY, PROTECTION, & LAW ENFORCEMENT





- Bomb suits, helmets, response equipment
- Robots
- Law enforcement training
- Helicopter tail boom

# DHS/FEMA Preparedness Grants

FY20 funding received directly by awardee

## **Tribal Homeland Security Grant Program (THSGP)**

- Confederated Tribe of the Colville Reservation \$568,814
- Suquamish Indian Tribe of the Port Madison Reservation \$402,303
- Swinomish Indian Tribal Community \$499,300

## **Transit Security Grant Program (TSGP)**

- Central Puget Sound Regional Transit Authority (Sound Transit) \$642,738
- King County Department of Transportation \$799,306

## **Port Security Grant Program (PSGP)**

- City of Everett Police Department \$81,462
- King County Sheriff's Office \$22,270
- Seattle Fire Department \$836,680
- Washing Department of Fish & Wildlife \$600,000
- Washington State Department of Transportation, Ferries Division \$2,483,411



# QUESTIONS?

Sierra Wardell sierra.wardell@mil.wa.gov